

# CRUCIBLE

CPM MagnaCut is a unique powder metallurgy stainless tool steel with a design which eliminates chromium carbide in the heat treated microstructure. An excellent combination of toughness and wear resistance is achieved by having only small, high hardness, vanadium and niobium carbides, giving CPM MagnaCut properties similar to non-stainless steel CPM 4V. Being free from chromium carbide also leads to improved corrosion resistance. This product offers an excellent combination of properties for knives. For more information visit:

https://knifesteelnerds.com/2021/03/25/cpm-magnacut/





PM 154

0%

8%

22%

16%

**CPM MagnaCut** 

Carbide Ty

MagnaCut\*

S35VN\*\* S45VN\*\*

4V\*

gnaoat		01 10 10 4		
/pe and Volume				
anadium	Niobium	Chromium	Total	
6.5%	1.5%	0%	8.0%	
2.0%	0.5%	10.5%	13.0%	
2.0%	0.5%	12.5%	15.0%	

 S90V\*
 9%
 13%
 2

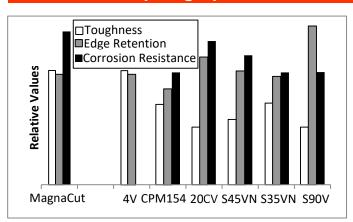
 CPM 154\*
 16%
 16%
 16%

 \* Determined by analysis of SEM backscatter micrographs

\*\* Estimated by thermodynamic software

## Tool Steel Comparagraph

8%



## **Typical Applications**

#### Long-Wearing Specialty Cutlery

Plastic Injection and Extrusion Feed Screws and Dies Pelletizing Equipment

#### Wear Components for Food and Chemical Processing

Note: These are some typical applications. Your specific application should not be undertaken without independent study and evaluation for suitability.

# **Crucible Industries LLC**

Crucible Industries, Crucible Industries logo, CPM, 1V, 3V, 9V, 10V, S30V, S35VN, and S90V, are all trademarks of Crucible Industries.

# DATA SHEET

loouo #1

## **CRUCIBLE CPM® MagnaCut**

			Issue #1		
Carbon		1.1	15%		
Chromium		10	.7%		
Vanadium		4.00%			
Molybdenum		2.0	00%		
Niobium		2.	00%		
Nitrogen		0.2	20%		
Physical P	roperties				
Elastic Modulu	S	31 X 10 <sup>6</sup> psi	(215 GPa)		
Density		0.28 lbs./in <sup>3</sup>	(7.76 g/cm <sup>3</sup> )		
Thermal Conductivity					
200°F 93°C	BTU/hr-ft-°F 10.8	W/m-°K 18.6	cal/cm-s-°C 4.4 X 10 <sup>-2</sup>		
Coefficient of Thermal Expansion					
°F 70 - 400	°C (20 - 200)	in/in/°F 6.4 X10 <sup>-6</sup>	mm/mm/°C (11.6 X10⁻ <sup>6</sup> )		
Mechanica	I Propertie	es			

Toughness (Longitudinal Charpy C-Notch values converted from %-size unpotched specimens)

/4-Size unnotched specimens)				
Grade	HRC	Toughness (ft-lbs)		
MagnaCut	62.5	38		
MagnaCut	64	30		
4V	62	36		
CPM 154	60	26		
S35VN	61	25		
S45VN	61.5	19		
S90V	61	17		
20CV	62	15		

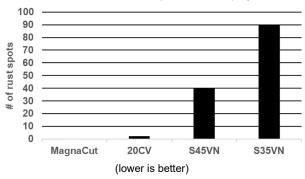
The excellent toughness results indicate that CPM MagnaCut is very resistant to chipping and breaking. In knifemaking, the high toughness makes it especially good for bigger blades. And fine cutting knives can have thinner edges for better cutting ability with reduced risk of chipping.

#### Edge Retention (CATRA Testing Relative to 440C)

	Controll		
İ	Grade	HRC	%
	MagnaCut	62.5	135
	S90V	61.5	195
	20CV	61.5	155
	S45VN	61.5	140
	S35VN	61	130
	CPM 154	61	120
	440C	56	100

The CATRA (Cutlery & Allied Trades Research Association) test machine performs a standard cutting operation and measures the number of silica impregnated cards which are cut. It is considered a measure of relative wear resistance, reported in this table as compared to a 440C standard.

#### **Corrosion Resistance** (1% saltwater spray test for 72 hours)



## **Thermal Treatments**

**Forging:** 2100°F (1150°C) Do not forge below 1750°F (950°C). **Annealing:** Heat to 1650°F (900°C), hold 2 hours, slow cool no faster than 25°F (15°C) per hour to 1100°F (595°C), then furnace cool or cool in still air to room temperature.

#### Annealed Hardness: About BHN 235

#### **Stress Relieving**

**Annealed Parts:** Heat to 1100-1300°F (595-705°C), hold 2 hours, then furnace cool or cool in still air.

**Hardened Parts:** Heat to 25-50°F (15-30°C) below original tempering temperature, hold 2 hours, then furnace cool or cool in still air.

**Straightening:** Best done warm 400-800°F (200-425°C)

#### Hardening

Preheat: Heat to 1550-1600°F (845-870°C) Equalize.

**Austenitize:** 1950-2200°F (1065-1205°C), hold time at temperature as shown in chart. Thick cross-sections and larger pieces may need longer austenitizing time.

**Quench:** Plate quench, air or positive pressure quench (2 bar minimum) to below  $125^{\circ}F$  ( $50^{\circ}C$ ), or salt or interrupted oil quench to about  $1000^{\circ}F$  ( $540^{\circ}C$ ), then air cool to below  $125^{\circ}F$  ( $50^{\circ}C$ ).

**Cold Treatment:** A cold treatment may be used after the quench to decrease retained austenite and increase hardness. Tempering before the cold treatment decreases the effectiveness of the cold treatment but also decreases the chance of warping or cracking. A freezer treatment at  $-10^{\circ}$ F (-23°C) has no effect unless performed directly after the quench with no delay.

**Temper:** Double temper at 300-450°F (150-230°C). Hold for 2 hours minimum each time.

NOTE: Tempering above 750°F (400°C) results in a decrease in corrosion resistance.

**Size Change:** +0.05 to +0.10% when fully martensitic. The presence of retained austenite may reduce the net growth. When tempering at 300-750°F (150-400°C), freezing treatments may be necessary to minimize retained austenite.

#### **Recommended Heat Treatment:**

Austenitize 2050°F (1120°C). Quench to below 125°F (50°C). Double temper at 350°F (175°C) 2 hrs. minimum each temper. Cool to hand warm between tempers. A freeze treatment may be added after the quench. **Aim hardness: 60-63 HRC**.

Note: Properties shown throughout this data sheet are typical values. Normal variations in chemistry, size and heat treat conditions may cause deviations from these values.

	Au	stenitizing -	Plate/Oil Qu	ench to Roo	m Temperatu	ire
Temper	1950°F (1065°C)	2000°F (1095°C)	2050°F (1120°C)	2100°F (1150°C)	2150°F (1175°C)	2200°F (1205°C
Min Aust time	30 min	25 min	20 min	15 min	10 min	5 min
300°F	60.5	62	62.5	63	63.5	63
350°F	59.5	60.5	61.5	61.5	62	61.5
400°F	58.5	59.5	60	60.5	60.5	60.5
500°F	57.5	58.5	58.5	59	60	59.5
1000°F	57	58.5	59.5	60.5	61.5	62
	Freezer (-10°F after Plate/Oil Quench)					
300°F	61	62	63	63.5	64	64.5
350°F	59.5	60.5	61.5	62.5	63	63.5
400°F	58.5	59.5	60	61.5	62	62
500°F	58	58.5	59	60	60.5	61
	Liquid Nitrogen or Dry Ice after Plate/Oil Quench					
300°F	60.5	62	63	64	64.5	65
350°F	59.5	61	62	62.5	63.5	64
400°F	58.5	60.5	61	62	62.5	63.5
500°F	57.5	59	59	60	60.5	62
1000°F	56		59		60.5	
Vacuum Furnace – 2 Bar Quench						
	No Cryo		With Cryo			
Temper	1950°F (1065°C)	2050°F (1120°C)	2150°F (1175°C)	1950°F (1065°C)	2050°F (1120°C)	2150°F (1175°C
300°F	59.5	62	62.5	61	62.5	64
350°F	58.5	60.5	61.5	59	61.5	63
400°F	58	59.5	60	58.5	61	62
500°F	56.5	58	58.5			
960°F	58.5	61	62			

Results may vary with hardening method and section size.

### Machinability and Grindability

In the annealed condition, CPM MagnaCut is easier to machine than 20CV and S30V. Similar grinding equipment and practices used for high speed steels are recommended. "SG" type alumina wheels or CBN wheels have generally given the best performance with CPM steels.



# **Crucible Industries LLC**

575 State Fair Blvd., Solvay, NY 13209 www.crucible.com 800-365-1180 315-487-4111

DS 3/21 CPM MagnaCut

©Crucible Industries LLC